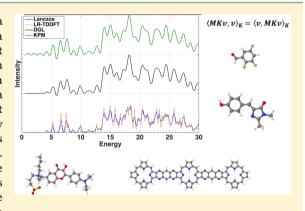


Efficient Algorithms for Estimating the Absorption Spectrum within **Linear Response TDDFT**

Jiri Brabec,*,† Lin Lin,*,†,‡ Meiyue Shao,† Niranjan Govind,[¶] Chao Yang,*,† Yousef Saad,[§] and Esmond G. Ng

Supporting Information

ABSTRACT: We present a special symmetric Lanczos algorithm and a kernel polynomial method (KPM) for approximating the absorption spectrum of molecules within the linear response time-dependent density functional theory (TDDFT) framework in the product form. In contrast to existing algorithms, the new algorithms are based on reformulating the original non-Hermitian eigenvalue problem as a product eigenvalue problem and the observation that the product eigenvalue problem is self-adjoint with respect to an appropriately chosen inner product. This allows a simple symmetric Lanczos algorithm to be used to compute the desired absorption spectrum. The use of a symmetric Lanczos algorithm only requires half of the memory compared with the nonsymmetric variant of the Lanczos algorithm. The symmetric Lanczos algorithm is also numerically more stable than the nonsymmetric version. The KPM algorithm is also



presented as a low-memory alternative to the Lanczos approach, but the algorithm may require more matrix-vector multiplications in practice. We discuss the pros and cons of these methods in terms of their accuracy as well as their computational and storage cost. Applications to a set of small and medium-sized molecules are also presented.

1. INTRODUCTION

Time-dependent density functional theory (TDDFT)^{1,2} has emerged as an important tool for reliable excited-state calculations for a broad spectrum of applications from molecular to materials systems. The most common formulation of TDDFT in quantum chemistry is in the frequency domain via linear response theory or the Casida formulation.^{3,4} This approach is also known as linear-response (LR) TDDFT and is widely used to calculate absorption spectra. Computing the absorption spectrum with this approach involves solving a non-Hermitian eigenvalue problem. Formally, the numerical cost to diagonalize the full LR-TDDFT matrix equations scales as $O(N^6)$, where N is the total number of molecular orbitals (MO).5 As a result, for large systems, this approach becomes expensive if a large number of excitations ($\sim 10^3 - 10^4$) are needed. It can be shown that the original matrix equation can be unitarily transformed into a form that decouples into two equivalent product eigenvalue problems half of the size of the original problem.⁶ The iterative eigensolvers are typically used to solve the lowest lying excited states or the excited states within a given energy window.^{8,9} In the worst-case scenario, these algorithms scale as $O(N^5)$, and more advanced techniques including Krylov subspace approaches and linear-scaling methods, can reduce the cost to $O(N^3)$ or less. 5,10 We refer the reader to more comprehensive reviews of LR-TDDFT.3,4,11-13

In many cases, like large molecular complexes and high density of states (DOS) materials, excitations over a wider energy range may be required. This often results in a very demanding calculation, 14,15 even when iterative eigensolvers are used. Over the years, several approaches have been developed to tackle this problem including the complex polarization, 16 damped response approaches, ^{17,18} multishift linear solvers, ¹⁹ variational DFT approach of Ziegler and co-workers, 20 the simplified approaches from Grimme and co-workers, ^{21,22} and the efficient LR approach of Neuhauser and Baer. 23 Alternative approaches like real-time time-dependent density functional theory (RT-TDDFT)^{24,25} in combination with a weak deltafunction field have also been used to tackle this problem in the time domain. Despite these algorithmic developments, it is

Received: July 20, 2015 Published: October 6, 2015

[†]Computational Research Division, Lawrence Berkeley National Laboratory, Berkeley, California 94720, United States

Department of Mathematics, University of California, Berkeley, California 94720, United States

[¶]Environmental Molecular Sciences Laboratory, Pacific Northwest National Laboratory, Richland, Washington 99352, United States §Department of Computer Science and Engineering, University of Minnesota, Twin Cities, Minneapolis, Minnesota 55455, United States

desirable to look for novel approximate, yet accurate, excitedstate approaches for large systems.

In this paper, we explore efficient ways to estimate the absorption spectrum of a finite system in the frequency domain. Specifically, we are interested in methods that do not explicitly compute the eigenvalues and eigenvectors of the full LR-TDDFT matrix. Within the Tamm—Dancoff approximation (TDA),²⁶ the matrix to be diagonalized becomes Hermitian. In this case, the absorption spectrum can be approximated by the kernel polynomial method (KPM), originally proposed to estimate the density of states of a symmetric matrix.²⁷ This approach has been discussed in ref 28. By casting the full LR-TDDFT eigenvalue problem as a product eigenvalue problem, we show that the KPM can be extended to the full LR-TDDFT equations. To the best of our knowledge, the product form has not been utilized in the computation of absorption spectra.

A "two-sided" Lanczos procedure was proposed in ref 29 to approximate the absorption spectrum in the full LR-TDDFT framework. This approach treats the Casida Hamiltonian as a non-Hermitian matrix and can be numerically unstable. We show that it is possible to use a more standard Lanczos algorithm with a properly chosen inner product to obtain an accurate approximation of the absorption spectrum. This approach improves the numerical stability and reduces the memory and computational cost compared with a two-sided Lanczos procedure.

The rest of the paper is organized as follows. For completeness, we first derive the expression to be computed in the absorption spectrum estimation using matrix notation. Although this result is well-known (see, e.g., ref 29), our derivation highlights the relationship between several quantities associated with the LR-TDDFT eigenvalue problem. We then present the Lanczos and KPM algorithms for estimating the absorption spectrum in Section 3. We also discuss how to use the Lanczos and KPM algorithms to compute the density of states (DOS) of the LR-TDDFT eigenvalue problem. Computational results that demonstrate the effectiveness of the Lanczos algorithm are presented in Section 6, where we compare the accuracy and cost of the Lanczos and KPM approaches. All algorithms discussed in this paper have been implemented in a development version of the NWChem³⁰ program.

2. LINEAR RESPONSE AND ABSORPTION SPECTRUM

In the linear response regime of TDDFT, the optical absorption spectrum of a finite system can be obtained from the trace of the 3 \times 3 dynamic polarizability tensor $\alpha_{\mu\nu}$ defined as

$$\alpha_{\mu,\nu}(\omega) = \langle \mu | -\frac{1}{\pi} \text{Im} \, \chi(\omega) | \nu \rangle = -\frac{1}{\pi} \text{Im} \langle \mu | \chi(\omega) | \nu \rangle \tag{1}$$

where μ and ν are one of the coordinate variables x, y, and z, and $\chi(\omega)$ characterizes the linearized charge density response $\Delta \rho$ to an external frequency dependent potential perturbation $\nu_{\rm ext}(r;\omega)$ of the ground state Kohn–Sham Hamiltonian in the frequency domain, i.e.

$$\Delta \rho(r; \omega) = \int \chi(r, r'; \omega) v_{\rm ext}(r'; \omega) dr'$$

The symbol Im χ denotes the imaginary part of χ , which is also called the spectral function of χ . Further discussion about the imaginary part is given in Appendix A.

It is well-known that χ can be expressed as

$$\chi(r, r'; \omega) = \int \varepsilon^{-1}(r, r'''; \omega) \chi_0(r''', r'; \omega) dr'''$$
(2)

where ε is called the dielectric operator defined as

$$\varepsilon(r, r'''; \omega) = \delta(r, r''') - \int \chi_0(r, r''; \omega) f_{\text{Hxc}}(r'', r''') dr''$$
(3)

and ε^{-1} is the inverse of the dielectric operator in the operator sense. In TDDFT, within the adiabatic approximation, the Hartree–exchange–correlation kernel $f_{\rm Hxc}$ is frequency-independent and is defined as

$$f_{\text{Hxc}}(r, r') = \frac{1}{|r - r'|} + \frac{\delta v_{\text{xc}}[\rho](r)}{\delta \rho(r')}$$

with v_{xc} being the static exchange—correlation potential. The retarded irreducible independent-particle polarization function χ_0 is defined by

$$\chi_{0}(r, r'; \omega) = \sum_{j} \sum_{a} \frac{\phi_{j}(r)\phi_{a}^{*}(r)\phi_{j}^{*}(r')\phi_{a}(r')}{\omega - \Delta\varepsilon_{a,j} + i\eta} - \frac{\phi_{j}^{*}(r)\phi_{a}(r)\phi_{j}(r')\phi_{a}^{*}(r')}{\omega + \Delta\varepsilon_{a,j} + i\eta}$$
(4)

where $(\varepsilon_{i},\phi_{j})$ and $(\varepsilon_{\omega}\phi_{a})$ are eigenpairs of the ground state self-consistent Kohn–Sham Hamiltonian. Here j and a are indices of the occupied and virtual Kohn–Sham eigenfunctions (orbitals), $\Delta\varepsilon_{a,j}\equiv\varepsilon_{a}-\varepsilon_{j}$ and $\Delta\varepsilon_{a,j}>0$ by definition. Also $\eta>0$ is an infinitesimally small constant to keep eq 4 well-defined for all ω .

Since we consider the excitation properties of finite systems, without loss of generality we can assume that all Kohn–Sham eigenfunctions ϕ_j and ϕ_a are real. To simplify the notation, we will use $\Phi(r)$ to denote a matrix that contains all products of occupied and virtual wave function pairs, i.e., $\Phi(r) = [\phi_j(r) \phi_a^*(r), ...]$ and D_0 to denote a diagonal matrix that contains $\Delta \varepsilon_{a,j}$ on its diagonal. Using this notation, we can rewrite χ_0 as

$$\begin{split} \chi_0(r,\,r';\,\omega) &= \\ \left[\Phi(r),\,\Phi(r)\right] &\begin{bmatrix} (\omega\,+\,\mathrm{i}\eta)I - D_0 & 0 \\ 0 & -(\omega\,+\,\mathrm{i}\eta)I - D_0 \end{bmatrix}^{-1} \!\! \left[\Phi(r') \\ \Phi(r')\right] \end{split}$$

To simplify the notation further, we define

$$C = \begin{bmatrix} I & 0 \\ 0 & -I \end{bmatrix}, D = \begin{bmatrix} D_0 & 0 \\ 0 & D_0 \end{bmatrix}, \text{ and } \hat{\Phi}(r) = [\Phi(r), \Phi(r)]$$

which allows us to rewrite γ_0 succinctly as

$$\chi_0(r, r'; \omega) = \hat{\Phi}(r)[(\omega + i\eta)C - D]^{-1}\hat{\Phi}(r')$$
(5)

We denote by Φ , $\hat{\Phi}$ the finite dimensional matrices obtained by discretizing $\Phi(r)$, $\hat{\Phi}(r)$ on real space grids, respectively. Similarly, the discretized $\hat{\Phi}(r')$ can be viewed as the matrix transpose of $\hat{\Phi}$. Replacing all integrals with the matrix–matrix multiplication notation and making use of the Sherman–Morrison–Woodbury formula for manipulating a matrix inverse, we can show that (see Appendix B for a detailed derivation)

$$\chi(\omega) = \hat{\Phi}[(\omega + i\eta)C - \Omega]^{-1}\hat{\Phi}^T$$
 (6)

where

$$\Omega \equiv \begin{bmatrix} A & B \\ B & A \end{bmatrix} = \begin{bmatrix} D_0 + \Phi^T f_{Hxc} \Phi & \Phi^T f_{Hxc} \Phi \\ \Phi^T f_{Hxc} \Phi & D_0 + \Phi^T f_{Hxc} \Phi \end{bmatrix}$$
(7)

Here $\Phi^T f_{Hxc}$ Φ is an $n_o n_v \times n_o n_v$ matrix commonly known as the *coupling matrix*, where n_o and n_v are the number of occupied and virtual states, respectively. The (j,a;j',a') th element of the matrix is evaluated as

$$\int dr dr' \phi_{i}(r) \phi_{a}(r) f_{\text{Hxc}}(r, r') \phi_{i}'(r') \phi_{a}'(r')$$

It follows from eq 6 that

$$\langle x | \chi(\omega) | x \rangle = \hat{x}^T [(\omega + i\eta)C - \Omega]^{-1} \hat{x}$$
 (8)

where $\hat{x} = [\hat{x}_1^T, \hat{x}_1^T]^T$, and $\hat{x}_1 = \Phi^T x$ is a column vector of size $n_o n_v$. The (j,a)th element of \hat{x}_1 can be evaluated as

$$\int x \phi_j(r) \phi_a(r) dr \tag{9}$$

It can be verified that

$$\langle x|\chi(\omega)|x\rangle = \hat{x}^{T}[(\omega + i\eta)I - H]^{-1}C\hat{x}$$
(10)

where

$$H = \begin{bmatrix} A & B \\ -B & -A \end{bmatrix} \tag{11}$$

and is also referred to as the Casida or LR-TDDFT matrix equations. Although H is non-Hermitian, it has a special structure that has been examined in detail in previous work. ^{12,31,32} In particular, when both $K \equiv A-B$ and $M \equiv A+B$ are positive definite, it can be shown that the eigenvalues of H come in positive and negative pairs $(-\lambda_v \lambda_i)$, $\lambda_i > 0$, $i = 1,2,...,n_o n_v$. If $[u_i^T, v_i^T]^T$ is the right eigenvector associated with λ_v the left eigenvector associated with the same eigenvalue is $[u_i^T, -v_i^T]^T$.

It follows from the eigendecomposition of H (see Appendix C) and (10) that

$$\langle x|\chi(\omega)|x\rangle = \sum_{i=1}^{n_o n_i} \left(\frac{\left[\hat{x}_1^T(u_i + v_i)\right]^2}{\omega - \lambda_i + i\eta} - \frac{\left[\hat{x}_1^T(u_i + v_i)\right]^2}{\omega + \lambda_i + i\eta} \right)$$
(12)

where the eigenvectors satisfy the normalization condition $u_i^T u_i - v_i^T v_i = 1$. In the limit of $\eta \to 0^+$, $\alpha_{x,x} = -\frac{1}{\pi} \text{Im} \langle x | \chi(\omega) | x \rangle$ becomes

$$\sum_{i=1}^{n_o n_v} \left[\hat{x}_1^T (u_i + v_i) \right]^2 \left[\delta(\omega - \lambda_i) - \delta(\omega + \lambda_i) \right]$$

$$= \hat{x}^T \delta(\omega I - H) C \hat{x}$$

Hence, the absorption spectrum has the form

$$\sigma(\omega) = -\frac{1}{3\pi} \lim_{\eta \to 0^{+}} \operatorname{Im}(\langle x | \chi(\omega) | x \rangle + \langle y | \chi(\omega) | y \rangle + \langle z | \chi(\omega) | z \rangle))$$

$$= \frac{1}{3} \sum_{i} f_{i}^{2} [\delta(\omega - \lambda_{i}) - \delta(\omega + \lambda_{i})]$$
(13)

where $f_i^2 = [\hat{x}_1^T(u_i + v_i)]^2 + [\hat{y}_1^T(u_i + v_i)]^2 + [\hat{z}_1^T(u_i + v_i)]^2$ is known as the *oscillator strength*.

It is not difficult to show that $w_i \equiv u_i + v_i$ is the *i*th left eigenvector of the $n_o n_v \times n_o n_v$ matrix MK, associated with the eigenvalue λ_i^2 . The corresponding right eigenvector is in the direction of $u_i - v_i$. Therefore, the absorption spectrum can be

obtained by computing the eigenvalues of KM, which is half of the size of H. It can be shown that α_{xx} can be expressed as

$$\alpha_{x,x}(\omega) = 2\operatorname{sign}(\omega)\hat{x}_1^T K \delta(\omega^2 I - MK)\hat{x}_1 \tag{14}$$

where the matrix function $\delta(\omega^2 I - MK)$ should be understood in terms of the eigendecomposition of MK, i.e., $\delta(\omega^2 I - MK) = \sum_{i=1}^{n_\sigma n_\nu} \delta(\omega^2 - \lambda_i^2) \ (u_i - v_i) \ (u_i + v_i)^T$. The derivation can be found in the Appendix C. In (13), the value of $\omega = \lambda_j > 0$ is often referred to as the jth excitation energy, whereas $\omega = -\lambda_j < 0$ is often referred to as the jth deexcitation energy. Because the oscillator strength factors associated with these energy levels are identical in magnitude and opposite in signs, it is sufficient to focus on just one of them. Here, we will only be concerned with excitation energies, i.e., we assume $\omega > 0$.

3. ALGORITHMS FOR APPROXIMATING THE ABSORPTION SPECTRUM

If the eigenvalues and eigenvectors of H or MK are known, the absorption spectrum defined in (13) is easy to construct. However, because the dimensions of H and MK are $O(n_o n_v)$, computing all eigenvalues and eigenvectors of these matrices is prohibitively expensive for large systems due to the $O(n_o^3 n_v^3)$ complexity.

If we only need the excitation energies and oscillator strengths of the first few low excited states, we may use an iterative eigensolver such as Davidson's method or a variant of the locally optimal block preconditioned gradient method (LOBPCG) to compute the lowest few eigenpairs of MK. These methods only require the user to provide a procedure for multiplying A and B with a vector. The matrix A or B does not need to be explicitly constructed. However, these methods tend to become prohibitively expensive when the number of eigenvalues within the desired energy range becomes large.

In this section, we introduce two methods that do not require computing eigenvalues and eigenvectors of the Casida Hamiltonian explicitly. In addition, these methods only require a procedure for multiplying *A* and *B* with a vector. Both approaches provide a satisfactory approximation to the overall shape of the absorption spectrum from which the position and the height of each major peak with a desired energy range can be easily identified.

3.1. Lanczos Method. One way to estimate $\alpha_{x,x}$ is to use the Lanczos algorithm. Because MK is self-adjoint with respect to the inner produced induced by K, i.e.,

$$\langle v, MKv \rangle_K = v^T KMKv = \langle MKv, v \rangle_K$$
 (15)

we can use the K-inner product to generate a k-step Lanczos factorization of the form

$$MKQ_k = Q_k T_k + f_k e_k^T (16)$$

where

$$Q_k^T K Q_k = I \text{ and } Q_k^T K f_k = 0$$
(17)

and T_k is a tridiagonal matrix of size $k \times k$. The major steps of the K-inner product Lanczos procedure is shown in Algorithm 1. We use the MATLAB notation Q(:,j) to denote the jth column of the matrix Q. In principle, because T_k is tridiagonal in exact arithmetic, columns of Q_k can be generated via a three-term recurrence. However, it is well-known that as some of the eigenvalues of T_k converge to those of MK, and loss of

orthogonality among columns of Q_k can occur due to potential instability in the numerical procedure. As a result, T_k may become singular with several spurious eigenvalues near zero. To avoid loss of orthogonality, we perform full reorthogonalization as shown in steps 5–7 of Algorithm 1. Unless k is extremely large, the cost of full reorthogonalization is relatively small compared to the cost of multiplying A and B with vectors. However, full reorthogonalization does require keeping all columns of Q_k in memory.

If we choose the starting vector for the Lanczos iteration to be \hat{x}_1 , i.e., $Q_k e_1 = \hat{x}_1 / \sqrt{\hat{x}_1^T K \hat{x}_1}$, then $e_1^T \delta(\omega^2 I - T_k) e_1^T$ serves as a good approximation of $\alpha_{r,x}(\omega)$.

To see why this is the case, let us first assume that $\delta(\omega^2 I - MK)$ can be formally approximated by a k-th degree polynomial of the form $p_k(MK; \omega^2)$, i.e.

$$\delta(\omega^2 I - MK) \approx p_k(MK; \omega^2) = \sum_{i=0}^k \gamma_i(\omega^2)(MK)^i$$

It follows from eq 16 that

$$p_k(MK; \omega^2)Q_k = Q_k p_k(T_k; \omega^2) + R_k$$

where R_k is a residual matrix that vanishes when $k = n_v n_o$.

Algorithm 1: A k-step Lanczos method in the (A - B)-inner product.

Input: Real symmetric matrices A and B defined in (7); A starting vector v_0 ; The number of steps k.

ing vector
$$v_0$$
; The number of steps k .

Output: Matrices Q_k and T_k that satisfy (16) and (17)

1: $Q_k(:,1) = v_0/\sqrt{v_0^T(A-B)v_0}$;

2: for $j = 1, \dots, k$ do

3: $w \leftarrow (A-B)Q_k(:,j)$;

4: $w \leftarrow (A+B)w$;

5: $h \leftarrow Q_k(:,1:j)^T(A-B)w$;

6: $H(1:j,j) = h$;

7: $w \leftarrow w - Q_k(:,1:j)h$;

8: if $j < k$ then

9: $Q_k(:,j+1) = w/\sqrt{w^T(A-B)w}$;

10: end if

11: end for

Consequently, we can show that

$$\lim_{\eta \to 0^{+}} -\frac{1}{\pi} \operatorname{Im} \langle x | \chi(\omega) | x \rangle = \hat{x}_{1}^{T} K \delta(\omega^{2} I - MK) \hat{x}_{1}$$

$$\approx e_{1}^{T} Q_{k}^{T} K p_{k}(MK; \omega^{2}) Q_{k} e_{1}$$

$$= e_{1}^{T} Q_{k}^{T} K \left[Q_{k} p_{k}(T_{k}; \omega^{2}) + R_{k} \right] e_{1}$$

$$\approx e_{1}^{T} p_{k}(T_{k}; \omega^{2}) e_{1}$$

$$\approx e_{1}^{T} \delta(\omega^{2} I - T_{k}) e_{1}$$

$$= \sum_{j=1}^{k} \tau_{j}^{2} \delta(\omega^{2} - \theta_{j}), \qquad (19)$$

where $\theta_j > 0$ is the *j*th eigenvalue of the $k \times k$ tridiagonal matrix T_k sorted in increasing order and τ_j is the first component of the *j*th eigenvector of T_k .

As shown in the Appendix C, $\delta(\omega^2 - \theta_i)$ can be rewritten as

$$\delta(\omega^2 - \theta_j) = \frac{1}{2\sqrt{\theta_j}} \delta(\omega - \sqrt{\theta_j}), (\omega > 0)$$
(20)

Therefore

$$\alpha_{x,x}(\omega) \approx \sum_{j=1}^{k} \tau_j^2 \delta(\omega^2 - \theta_j) = \sum_{j=1}^{k} \frac{\tau_j^2}{2\sqrt{\theta_j}} \delta(\omega - \sqrt{\theta_j})$$
(21)

holds.

The cost of the Lanczos algorithm is proportional to the number of steps (k) in the Lanczos iterations. We would like to keep k as small as possible without losing desired information in eq 19. However, when k is small, eq 21 gives a few spikes at the square root of the eigenvalues of T_k , also called *Ritz values*. No absorption intensity is given at other frequencies. To estimate the intensity of the absorption at these frequencies, we replace $\delta(\omega - \sqrt{\theta_i})$ in eq 19 by either a Gaussian or a Lorentzian. The use of these regularization functions allows us to interpolate the absorption intensity from the square root of the Ritz values to any frequency. Replacing $\delta(\omega^2 - \theta_i)$ with a Lorentzian is equivalent to not taking the $\eta \to 0^+$ limit in eq 19. It is also equivalent to computing the (1,1) entry of the matrix inverse $[(\omega^2 + i\eta)I - T_k]^{-1}$. This entry can be computed by using a recursive expression that is related to continued fractions. This is the method of Haydock.³⁷ However, since the cost of computing the inverse and the eigenvalue decomposition of a small tridiagonal matrix is negligibly small, we do not gain much by using the Haydock recursion.

3.2. Kernel Polynomial Method. Another approach follows the kernel polynomial method (KPM) reviewed in ref 27. To use this method, it is convenient to consider the case of $\omega > 0$ and view $\alpha_{x,x}(\omega)$ as a function of $\varpi := \omega^2$. The general idea relies in expressing $\alpha_{x,x}$ (and similarly $\alpha_{y,y}$ and $\alpha_{z,z}$) formally by a polynomial expansion of the form

$$\hat{a}_{x,x}(\varpi) = \sum_{k=0}^{\infty} \gamma_k \mathcal{T}_k(\varpi)$$
(22)

where

$$\hat{\alpha}_{x,x}(\varpi) = \frac{\sqrt{1-\varpi^2}}{2} \alpha_{x,x}(\omega) = \sqrt{1-\varpi^2} \hat{x}_1^T K \delta(\varpi I - MK) \hat{x}_1$$
$$= \sqrt{1-\varpi^2} \sum_i \lambda_i (\hat{x}_1^T w_i)^2 \delta(\varpi - \lambda_i^2)$$

with w_i being the *i*th left eigenvector of MK and $\{\mathcal{T}_k(\varpi)\}$ being a set of orthogonal polynomials of degree k.

For instance, we choose $\{\mathcal{T}_k(\varpi)\}$ to be Chebyshev polynomials. Using the identity

$$\int \mathcal{T}_k(\varpi)\delta(\varpi-\lambda_i^2) = \mathcal{T}_k(\lambda_i^2)$$

we can compute the expansion coefficients γ_k 's by

$$\gamma_k = \frac{2 - \delta_{k0}}{\pi} \int_{-1}^1 \frac{1}{\sqrt{1 - \varpi^2}} \mathcal{T}_k(\varpi) \hat{\alpha}_{x,x}(\varpi) d\varpi$$

$$= \frac{2 - \delta_{k0}}{\pi} \hat{x}_1^T \left[\sum_{i=1}^{n_o n_v} \lambda_i w_i \mathcal{T}_k(\lambda_i^2) w_i^T \right] \hat{x}_1$$

$$= \frac{2 - \delta_{k0}}{\pi} \hat{x}_1^T \left[\sum_{i=1}^{n_o n_v} K(u_i - v_i) \mathcal{T}_k(\lambda_i^2) (u_i + v_i)^T \right] \hat{x}_1$$

$$= \frac{2 - \delta_{k0}}{\pi} \hat{x}_1^T K \mathcal{T}_k(MK) \hat{x}_1. \tag{23}$$

Here δ_{ij} is the Kronecker δ symbol so that $2 - \delta_{k0}$ is equal to 1 when k = 0 and to 2 otherwise. In deriving eq 23 from the line before, we use the property that $w_i = u_i + v_i$ is a left eigenvector of MK and the corresponding right eigenvector is in the direction of $u_i - v_i = \lambda_i K^{-1}(u_i + v_i)$.

Because Chebyshev polynomials $\mathcal{T}_k(\varpi)$ can be generated recursively using the three-term recurrence

$$\mathcal{T}_0(\varpi) = 1$$
,

$$\mathcal{T}_1(\varpi) = \varpi$$

$$\mathcal{T}_{k+1}(\varpi) = 2\mathcal{T}_k(\varpi) - \mathcal{T}_{k-1}(\varpi)$$

for $\varpi \in [-1,1]$, we do not need to construct $\mathcal{T}_{\iota}(MK)$ explicitly. We can apply $\mathcal{T}_{\iota}(MK)\hat{x}_1$ recursively using a threeterm recurrence also. This three-term recurrence allows us to implement the KPM by storing 3 or 4 vectors depending on whether an intermediate vector is used to hold intermediate matrix vector products. Pseudocode for the KPM is given in Algorithm 2. The cost of the KPM is dominated by the multiplication of the matrices A and B with vectors, and proportional to the degree of the expansion polynomial or the number of expansion terms in (22).

The derivation above requires $\varpi \in [-1,1]$. To generate Chebyshev polynomials on an interval [a,b] where a and b are the estimated lower and upper bounds of the eigenvalues of MK, a proper linear transformation should be used to map ϖ to $\lceil -1,1 \rceil$ first.

In eq 22, we assume that the $\eta \to 0^+$ limit has been taken. Because the left-hand side is a sum of Dirac- δ distributions, which is discontinuous, a finite least-squares polynomial expansion will produce the well-known Gibbs oscillations as shown e.g. in ref 38 and lead to larger errors near the point of discontinuity. This effect is more pronounced for molecules of which excitation energies are well isolated, and is less severe for solids whose excitation energies are more closely spaced. To reduce the effects of the Gibbs oscillation, we can set η to a small positive constant (instead of taking the $\eta \to 0^+$ limit.) This is equivalent to replacing each Dirac- δ distribution with a Lorentzian of the form

$$g_{\eta}(\omega - \lambda_i) = \frac{1}{\pi} \frac{\eta}{(\omega - \lambda_i)^2 + \eta^2}$$

In this case, the expansion coefficients γ_k 's need to be computed in a different way. We may also replace the Dirac- δ distributions on the left-hand side of eq 22 with Gaussians of the form

$$g_{\sigma}(\omega - \lambda_i) = \frac{1}{\sqrt{2\pi\sigma^2}} e^{-(\omega - \lambda_i)^2/(2\sigma^2)}$$
(24)

where σ is a smoothing parameter that should be chosen according to the desired resolution of $\alpha_{x,x}$. We refer to the technique of replacing Dirac- δ distributions with Lorentzians or Gaussians as regularization. In ref 38, we show how the expansion coefficients γ_k 's can be computed recursively when Dirac- δ distributions are replaced with Gaussians, and $\mathcal{T}_{\iota}(\varpi)$ is taken to be the kth degree Legendre polynomial. We referred to this particular expansion as the Delta-Gaussian-Legendre (DGL) expansion. Another technique for reducing the Gibbs phenomenon is the use of Jackson damping.³⁹ However, it has been shown in ref 38 that Jackson damping can lead to an overregularized spectrum.

Algorithm 2: The kernel polynomial method for approximating the absorption spectrum of a finite system

Input: Real symmetric matrices A and B defined in (7); A set of points $\{\omega_i\}$, $i=1,2,\ldots,m$ at which the absorption spectrum is to be evaluated, the dipole vector \hat{x}_1 defined in (9), the degree k of the expansion polynomial used in

Output: Approximate absorption spectrum $\sigma(\omega_i)$ for i = 1, 2, ..., m.

1: Estimate the upper and lower bounds (λ_{ub} and λ_{lb}) of the eigenvalues of MK by a few step of the Lanczos iteration.

2: Let $c = (\lambda_{lb} + \lambda_{ub})/2$; $d = (\lambda_{ub} - \lambda_{lb})/2$;

3: Set $\zeta_j = 0$ for $j = 0, \dots, k$;

4: Let $q_0 \leftarrow \hat{x}_1$;

5: **for** j = 0, 1, ..., k **do**

 $w_A \leftarrow Aq_i$;

Compute $\zeta_j \leftarrow \zeta_j + q_0^T(w_A + w_B)$; Compute q_{j+1} via the three-term recurrence

$$q_{j+1} = 2 \left[(A - B)(w_A + w_B) - c(w_A + w_B) \right] / d - q_{j-1}$$

(for
$$j = 0$$
, $q_1 = [(A - B)(w_A + w_B) - c(w_A + w_B)]/d)$;

10: **end for**11: Set $\gamma_j \leftarrow \frac{2 - \delta_{j0}}{\pi} \zeta_j$ for $j = 0, 1, \dots, k$;

12: Evaluate

$$\alpha_{x,x}(\omega_i) = 2\sum_{j=0}^k \gamma_j \mathcal{T}_j \left(\frac{\omega_i^2 - c}{d}\right) / \sqrt{1 - \left(\frac{\omega_i^2 - c}{d}\right)^2}$$

13: Set $q_0 = \hat{y}_1$ and $q_0 = \hat{z}_1$ and repeat Steps 5–10 to obtain $\alpha_{y,y}$ and

14: $\sigma(\omega_i) = \left[\alpha_{x,x}(\omega_i) + \alpha_{y,y}(\omega_i) + \alpha_{z,z}(\omega_i)\right]/3 \text{ for } i = 1, 2, \dots, m.$

4. ESTIMATING THE DENSITY OF STATES OF THE LR-TDDFT MATRIX EQUATIONS

In some cases, the oscillator strength associated with some of the excitation energies are negligibly small. These are sometimes referred to as dark states. To reveal these states, it is sometimes useful to examine the density of states (DOS) associated with the LR-TDDFT matrix eqs 11.

In the review paper,³⁸ several numerical algorithms for estimating the DOS of symmetric matrices are presented and compared. To apply these techniques, we make use of the fact that eigenvalues of H can be obtained from that of MK or $K^{1/2}M\tilde{K}^{1/2}$ which is Hermitian. As a result, the DOS can be written as

$$\phi(\omega) = \operatorname{trace}(\omega^2 I - K^{1/2} M K^{1/2})$$
(25)

We assume that $\omega \geqslant 0$ since $\phi(-\omega) = \phi(\omega)$. If we use the KPM to approximate (25), i.e.

$$\phi(\omega) \approx \sum_{k=0}^{\infty} \gamma_k \mathcal{T}_k(\omega^2)$$
 (26)

the expansion coefficients γ_k can be computed as

$$\gamma_k = \frac{2 - \delta_{k0}}{n\pi} trace[\mathcal{T}_k(K^{1/2}MK^{1/2})] = \frac{2 - \delta_{k0}}{n\pi} trace[\mathcal{T}_k(MK)]$$
(27)

Thus, apart from the scaling factor $(2 - \delta_{k0})/(n\pi)$, γ_k is the trace of $\mathcal{T}_k(MK)$, and such a trace can be estimated through a statistical sampling technique that involves computing

$$\zeta_k = \frac{1}{n_{\text{vec}}} \sum_{l=1}^{n_{\text{vec}}} (q_0^{(l)})^T K \mathcal{T}_k(MK) q_0^{(l)}$$
(28)

for a set of randomly generated vectors $q_0^{(1)}$, $q_0^{(2)}$, ..., $q_0^{(n_{\text{vec}})}$. One possible choice of the random vectors is that each entry of $q_0^{(l)}$ follows an independent Gaussian distribution $\mathcal{N}(0, 1)$ for all l = 1,..., n_{vec} . The method only requires multiplying A and B with a number of vectors, and the multiplication of $\mathcal{T}_k(MK)$ with a vector can be implemented through a three-term recurrence.

To estimate the DOS by the Lanczos method, we can simply use the K-orthogonal Lanczos factorization shown in eq 16 to obtain a sequence of tridiagonal matrices $T_k^{(l)}$, $l=1,2,...,n_{\text{vec}}$ using a set of randomly generated starting vectors $q_0^{(1)}$, $q_0^{(2)}$, ..., $q_0^{(n_{\text{vec}})}$ as mentioned above. The approximate DOS can be expressed as

$$\phi(\omega) \approx \frac{1}{n_{\text{vec}}} \sum_{l=1}^{n_{\text{vec}}} \sum_{i} (\tau_i^{(l)})^2 \delta(\omega^2 - \theta_i^{(l)})$$
(29)

where $\theta_i^{(l)}$ is the *i*th eigenvalue of $T_k^{(l)}$, $\tau_i^{(l)}$ is the first component of the corresponding eigenvector. To regularize the approximate DOS, we rewrite $\delta(\omega^2 - \theta_i^{(l)})$ in the form of eq 20, and replace $\delta(\omega - \sqrt{\theta_i^{(l)}})$ with the properly defined Gaussian $g_{\sigma}(\omega - \sqrt{\theta_i^{(l)}})$.

FROZEN ORBITAL AND TAMM—DANCOFF APPROXIMATION

When ω is relatively small compared with $\Delta \varepsilon_{a,j}$, the contribution of the corresponding term in eq 4 is relatively insignificant. Thus, it is reasonable to leave out these terms which constitute indices j's that correspond to the lowest occupied orbitals often known as the *core orbitals*. By using this frozen core approximation (FCA), ⁴⁰ we effectively reduce the dimension of A and B matrices in eq 7 from $n_o n_v$ to $(n_o - n_f) n_w$ where n_f is the number of lowest occupied orbitals that are excluded (or "frozen") from eq 4. It is well-known that the FCA preserves the low end of the absorption spectrum while removing poles of $\chi(\omega)$ at higher frequencies. Therefore, it is extremely useful to combine FCA with the Lanczos algorithm to obtain an accurate approximation to the absorption spectrum in the low excitation energy range at a reduced cost, as we will show in the next section.

Another commonly used technique to reduce the computational cost of estimating the absorption spectrum is to set the matrix B in eq 7 to zero. This approximation is often referred to as the Tamm—Dancoff approximation (TDA). It reduces the eigenvalue problem to a symmetric eigenvalue problem that involves the matrix A only. We do not consider the TDA in this paper.

6. COMPUTATIONAL RESULTS

We now present computational results to demonstrate the quality of the approximate absorption spectrum obtained from the algorithms presented in Section 3 and the efficiency of these algorithms. In particular, we compare the absorption spectrum obtained from the new algorithms with that obtained from a traditional diagonalization based approach and that obtained from a real-time TDDFT (RT-TDDFT) simulation that can be readily performed with the released version of the NWChem open source code. It has been shown that absorption spectra from RT-TDDFT simulations in the weak deltafunction field limit are consistent with those obtained from LR-TDDFT calculations for both UV/vis and core-level excitations. 9,15 In addition, RT-TDDFT has been shown to provide a reasonable approximation of the entire spectrum for large molecular complexes and high DOS systems. For these reasons and since our goal is to demonstrate the applicability of our new approaches to large systems, we have chosen the RT-TDDFT spectra as our reference where full diagonalization is prohibitive. For details of the RT-TDDFT approach, we refer the reader to refs 24,25. We also compare the efficiency of the new algorithms with the aforementioned approaches and show that the algorithms presented in Section 3 are much faster.

6.1. Test Systems. Our test systems include two small dyes: 2,3,5-trifluorobenzaldehyde (TFBA) and 4'-hydroxybenzylidene-2,3-dimethylimidazoline (HBDMI) as well as two relatively large molecules F2N12S and P3B2, respectively. The atomic configurations of these molecular systems are shown in Figure 1. All geometries were optimized in the ground state

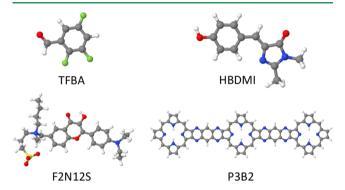


Figure 1. Molecules TFBA, HDMBI, F2N12S and P3B2.

DFT calculation using the $B3LYP^{41}$ functional. We use the 6- $31G(d)^{42,43}$ basis set for all systems except F2N12S where the cc-pVDZ basis set 44 was used.

In Table 1, we list n_o , n_v as well as the dimension of the excitation matrix $(n_o n_v)$ for each problem. We also list the

Table 1. Size of Systems Used in Calculations, where n_f Denotes the Number of Frozen (Core) Orbitals^a

system	n_o	n_{ν}	$n_o n_v$	n_f	$(n_o - n_f) n_v$
TFBA	40	120	4800	11	3480
HBDMI	57	191	10887	16	7831
F2N12S	142	456	64752	41	46056
P3B2	305	1059	322995	92	225567

^aGeometries can be found in Supplementary information. ⁴⁵

number of frozen orbitals (n_f) when FCA is used, and the corresponding reduced $((n_o - n_f)n_v)$.

The TFBA and HBDMI problems are relatively small. Thus, we can generate the matrices for these problems explicitly in NWChem and compute all eigenvalues and eigenvectors of these Hamiltonians. These eigenvalues and eigenvectors are used in the expression 13 to construct an "exact" linear response (LR) TDDFT absorption spectrum.

6.2. Approximation for Small Dyes. In Figure 2, we compare the approximate absorption spectrum obtained from the Lanczos algorithm with that obtained with traditional diagonalization for both the TFBA and HBDMI molecules. We only show results in the [0, 20] eV energy range for TFBA and in the [0, 30] eV energy range for HBDMI, because these are often the ranges of interest in practice.

We observe that the absorption spectrum obtained from k = 1200 steps of Lanczos iterations is nearly indistinguishable from the exact solution for TFBA. All major peaks are correctly

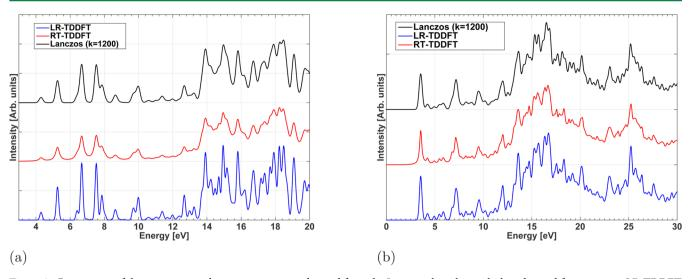


Figure 2. Comparison of the approximate absorption spectrum obtained from the Lanczos algorithm with that obtained from an exact LR-TDDFT calculation and RT-TDDFT calculation for (a) TFBA (b) HBDMI.

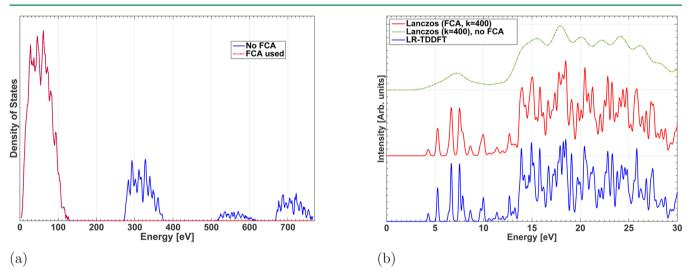


Figure 3. (a) Density of states of H with and without the FCA (b) The absorption spectrum obtained from 400 Lanczos iterations with and without the FCA.

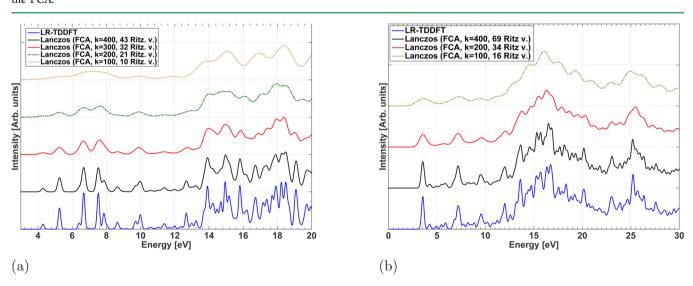
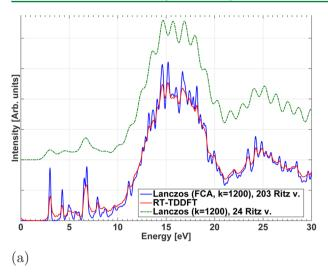


Figure 4. Resolution improvement with respect to the number of Lanczos iterations k for (a) TFBA (b) HBDMI.

Journal of Chemical Theory and Computation



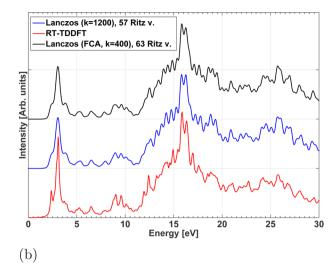


Figure 5. Comparison of simulated absorption spectra of F2N12S calculated by RT- and Lanczos-LR-TDDFT with and without FCA. Comparison of simulated absorption spectra of P3B2 calculated by RT and Lanczos-LR-TDDFT. The number of Ritz values in the displayed interval is 57 for k = 1200 or 63 for k = 400 while FCA is used.

captured. Similarly, for HBDMI, 1200 Lanczos iterations are required to achieve the same level of accuracy.

We also plot, in Figure 2, the absorption spectrum obtained from a real-time (RT) TDDFT calculation reported in ref 15. In this calculation, the time-dependent dynamic polarizability was calculated by propagating the solution to the timedependent Kohn-Sham equation after an electric field pulse in the form of a small δ -kick and field strength 2×10^{-5} a.u. was applied at t = 0. The Fourier transform of the time-dependent polarizability yields the approximate absorption spectrum. Numerically, the RT-TDDFT calculations were carried out using a time step $\Delta t = 0.2$ au (4.8 attoseconds), the size of the simulated trajectory is 1000 au (24.2 fs, 5000 steps). We can see from this figure that the LR-TDDFT absorption spectrum matches well with that obtained from RT-TDDFT for both TFBA and HBDMI. The nearly perfect match indicates the validity of linear response approximation. Therefore, it seems reasonable to compare the absorption spectrum obtained from the Lanczos algorithm with that obtained from RT-TDDFT directly for larger problems where the traditional diagonalization approach is prohibitively expensive.

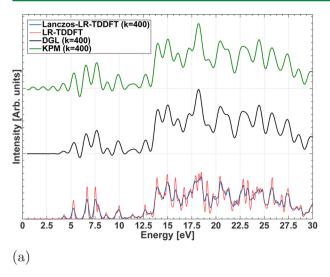
6.3. Effect of FCA. In Figure 3, we illustrate the effect of using the frozen core approximation (FCA) for TFBA by setting n_f to eq 11. That effectively reduces the dimension of the A and B matrices in 11 from $n_o n_v = 4800$ to $(n_o - n_f) n_v = 3480$. We can clearly see from the DOS shown in Figure 3a that FCA preserves the small eigenvalues of the original matrix, but the largest eigenvalues are absent. The absence of these eigenvalues allows the Lanczos algorithm to obtain more Ritz values in the low energy range (e.g., [0,20] eV) in fewer iterations, thereby producing an accurate absorption spectrum with lower cost. The cost reduction in FCA results from both the reduction in the dimension of the matrix and the reduction in the steps of Lanczos iterations required to achieve a desired resolution in the absorption spectrum.

6.4. Resolution and the Number of Lanczos Steps. In Figure 4, we show that the resolution of the absorption spectrum obtained from the Lanczos algorithm clearly improves as we take more Lanczos iterations for TFBA and HBDMI. In this set of experiments, we use FCA for all test runs.

When k = 400 iterations are performed, the Lanczos approximation is nearly indistinguishable from traditional diagonalization. When k is as small as 100, the general features of the absorption spectrum are clearly captured.

6.5. Approximation for Larger Molecules. In Figure 5, we compare the absorption spectra obtained from the Lanczos-based LR-TDDFT calculation with those obtained from RT-TDDFT simulations for both the F2N12S and P3B2 molecules. We can see that without the FCA, the Lanczos algorithm can capture the basic features of the F2N12S absorption spectrum exhibited by the RT-TDDFT simulation after k=1200 iterations, but it does not clearly reveal all the peaks. However, when the FCA is used, the result matches extremely well with that produced by RT-TDDFT. For the P3B2 molecule, we need to run 1200 Lanczos iterations to obtain the result that matches well with that produced by RT-TDDFT. When the FCA is used, only 400 Lanczos iterations are needed to achieve essentially full resolution in the computed absorption spectrum.

6.6. Computational Efficiency. Clearly, the most expensive method for estimating the absorption spectrum is the full diagonalization approach, which constructs a full Casida matrix of size $O(n_o^2 n_v^2)$ and performs a diagonalization that requires $O((n_0 n_v)^3)$ floating point operations (flops). The Davidson, Lanczos, and KPM algorithms are iterative methods that require one multiplication of vector(s) by matrices K and M per iteration. These multiplications are the most expensive operations relative to other linear algebra operations. The efficiency of these methods depends on the number of iterations required to reach convergence, and the number of eigenvalues to be computed in the case of the Davidson algorithm because the number of matrix vector multiplications performed in each Davidson iteration is proportional to the number of eigenvalues to be computed. For the Davidson method, the error of each eigenvector can be estimated by computing the residual norm of each eigenpair. For the Lanczos and KPM algorithm, we do not yet have an efficient estimator to estimate the error of the absorption spectrum directly. In the results presented in this paper, we use a visual inspection of the approximate absorption spectrum to determine whether sufficient resolution is reached after k steps. A more systematic approach to terminate these



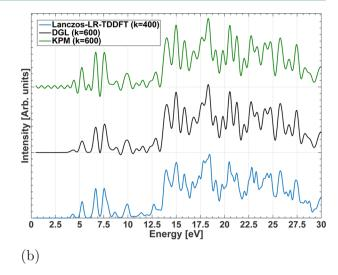


Figure 6. Comparison of simulated absorption spectra of TFBA calculated by LR-TDDFT, Lanczos-LR-TDDFT, KPM, and DGL. The FCA was used. (a) k = 400 (b) k = 400 for the Lanczos-LR-TDDFT and k = 600 for KPM and DGL.

algorithms is to compare approximations produced in consecutive iterations and terminate when the difference between these approximations is sufficiently small.

In the case of the P3B2 system, we set the residual norm threshold to 10^{-4} , and we compute 200 lowest excited states, which cover the [0,4.5] eV energy range. In each iteration, up to 400 matrix-vector multiplications is performed, which results in 1926 multiplications in total. In order to obtain the valencelevel absorption spectrum with good resolution (roughly 0.5 eV) by the Lanczos algorithm, we need to perform k = 400Lanczos iterations. A similar resolution is reached in KPM when approximately k = 600 steps are taken. Because in Lanczos as well as in KPM we need to compute the xx, yy, and zz components of the dynamic polarizability, the total number of Lanczos matrix-vector multiplications is 3k = 1200 Lanczos and 3k = 1800 for KPM. We remark that when the absorption spectrum over a wider range of interval is needed, the cost of the Davidson method increases with respect to the number of eigenvectors, whereas the cost of Lanczos and KPM methods stays approximately the same.

To illustrate the computational efficiency of the implementation of Lanczos algorithm, we compare the wall clock time taken by 400 Lanczos steps with that used by the Davidson algorithm to compute the lowest 200 eigenvalues of the matrix KM, as well with that used by the RT-TDDFT to run a 24.2 fs trajectory with a 4.8 attosecond time step (5000 time steps). For these settings, the RT-TDDFT gives a similar resolution of spectra as those obtained by Lanczos. All calculations were performed with a development version of the NWChem³⁰ program on the Cascade system, which is equipped with 1440 Xeon E5-2670 8C 2.6 GHz 16-core CPUs plus Xeon Phi "MIC" accelerators, 128 GB memory per compute node, and a Infiniband FDR network, and the system is maintained at the EMSL user facility located at the Pacific Northwest National Laboratory. The Xeon Phi accelerators were not utilized in this

Each calculation was performed using 1536 cores. In both the Lanczos and RT-TDDFT methods, the xx, yy, and zz components of the dynamic polarizability can be computed simultaneously. We use 512 cores for each component. The Lanczos calculation required 2.5 h, whereas Davidson required 4 h and RT-TDDFT 15 h.

6.7. Lanczos vs KPM and DGL. In Figure 6a, we compare the absorption spectrum obtained from the Lanczos algorithm, KPM, and DGL for the TFBA dye. We ran 400 Lanczos steps, which produces a relatively high resolution approximation to the absorption spectrum produced by exact diagonalization. To make the computational cost of the KPM and DGL method comparable to that of the Lanczos algorithm, we set the degree of the polynomial approximation to 400 also in this test. We can see from Figure 6a that the absorption spectra produced by the KPM and DGL algorithm match with "exact" solution reasonably well in the [0,10] eV energy range. However, they miss some of the peaks beyond 10 eV. We can see that the approximate absorption spectra produced by the KPM and the DGL algorithm are not strictly non-negative, which is an undesirable feature. Furthermore, KPM tends to produce some artificial oscillations and peaks in the approximate absorption spectrum, which may be misinterpreted as real excited states. These artificial oscillations and peaks are the result of the Gibbs oscillation that are present when a discontinuous function, such as the sum of a number of Dirac- δ distributions, is approximated by a high degree polynomial. This observation is consistent with that reported in ref 38. Because the absorption spectrum associated with molecules contain well isolated peaks, the KPM, which is based on polynomial approximation in a continuous measure, often exhibit Gibbs oscillation when degree of the polynomial is high. The Gibbs oscillations are clearly visible on Figure 6 between 0-5 eV and also create pseudopeak around 5.5 eV (Figure 6b). This problem is reduced in the DGL algorithm.

Figure 6b shows that as the degree of the kernel polynomial increases, for example, to 600, all major peaks of the absorption spectrum in [0,30] eV are correctly resolved.

6.8. DOS by Lanczos. In Figure 7, we plot the DOS approximation for the FTBA dye obtained from the Lanczos algorithm and compare it with that obtained from a full diagonalization of the KM matrix. The FCA is used to show the DOS in the energy range [0,125] eV. We use $n_{\text{vec}} = 10$ randomly generated vectors to run the Lanczos algorithm. When 200 Lanczos steps are used in each run, the DOS approximation obtained from (29) is nearly indistinguishable from that constructed from the eigenvalues of the KM matrix. The total number of matrix vector multiplications used in this

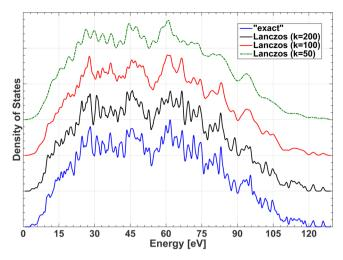


Figure 7. Resolution improvement of the density of states for FTBA, in which the FCA approximation is used. The number of random initial vectors for Lanczos iteration is 10.

case is $10 \times 200 = 2000$. If fewer Lanczos steps are taken in each run, the resulting DOS approximation becomes less well resolved. However, the general features of the DOS can still be seen clearly when only 50 Lanczos steps are taken in each run.

7. CONCLUSION

We have described two iterative algorithms for approximating the absorption spectrum of finite systems within LR-TDDFT. We used the fact that the product eigenvalue problem is selfadjoint with respect to an appropriately chosen inner product, which allowed us to propose the symmetric Lanczos algorithm and corresponding KPM algorithm as a low-memory option. Our computational examples show that these methods can be much more efficient than traditional methods. In addition, the Lanczos algorithm generally gives more accurate approximation to the absorption spectrum than that produced by the KPM or DGL, when the same number of matrix vector multiplications are used. In particular, the approximate absorption spectrum produced by the Lanczos algorithm is strictly non-negative. This is not necessarily the case for KPM or DGL. Furthermore, KPM tends to produce additional artificial oscillations, which may be misinterpreted as fictitious excited states. However, the Lanczos algorithm requires storing more vectors in order to overcome potential numerical instability. In contrast, both the KPM and DGL methods can be stably implemented using a three-term recurrence, leading to a minimal storage requirement. Although we have demonstrated the efficiency of our approaches to estimate spectra features, more work needs to be done to obtain information about the composition of the excited states and state-specific properties like forces and Hessians where traditional methods based on partial diagonalization of the Casida matrix are still very useful.

APPENDIX

In this section, we provide detailed derivations and explanations for some of the expressions presented in the main text.

A. Spectral Function

The spectral function associated with a function of the form

$$f(\omega) = \sum_{i} \frac{a_i}{\omega - \lambda_i}$$

is defined to be

$$s(\omega) = \sum_{i} a_{i} \delta(\omega - \lambda_{i})$$

It is an elegant way to describe the numerator (or weighting factor) associated with each pole of $f(\omega)$.

An alternative way to express $s(\omega)$ is through the expression

$$s(\omega) = -\frac{1}{\pi} \lim_{\eta \to 0^{+}} \operatorname{Im} f(\omega + i\eta)$$
$$= \frac{1}{\pi} \lim_{\eta \to 0^{+}} \sum_{i} a_{i} \frac{\eta}{(\omega - \lambda_{i})^{2} + \eta^{2}}$$

This is the expression we used in eq 1 to define the dynamic polarizability tensor α .

B. Derivation for χ

The expression of $\chi(\omega)$ given in eq 2 can be derived in a number of ways, (e.g. through the Liouville super-operator presented in ref 29) We give a simple derivation of this expression here using basic linear algebra.

We start from a matrix representation of eq 2

$$\chi(\omega) = \varepsilon^{-1}(\omega)\chi_0(\omega) = [I - \chi_0(\omega)f_{Hxc}]^{-1}\chi_0(\omega)$$

and substitute χ_0 with (5) to obtain

$$\chi(\omega) = [I - \hat{\Phi}((\omega + i\eta)C - D)^{-1}\hat{\Phi}^T f_{Hxc}]^{-1}\hat{\Phi}$$
$$((\omega + i\eta)C - D)^{-1}\hat{\Phi}^T$$

Using the Sherman-Morrison-Woodbury formula for the following matrix inverse

$$\begin{split} &[I - \hat{\Phi}((\omega + i\eta)C - D)^{-1}\hat{\Phi}^T f_{\text{Hxc}}]^{-1} \\ &= I + \hat{\Phi}[((\omega + i\eta)C - D) - \hat{\Phi}^T f_{\text{Hxc}}\hat{\Phi}]^{-1}\hat{\Phi}^T f_{\text{Hxc}} \\ &= I + \hat{\Phi}((\omega + i\eta)C - \Omega)^{-1}\hat{\Phi}^T f_{\text{Hxc}} \end{split}$$

where Ω is defined by (7). We obtain

$$\chi(\omega) = \left[I + \hat{\Phi} \left((\omega + i\eta)C - \Omega \right)^{-1} \hat{\Phi}^T f_{Hxc} \right] \hat{\Phi} \left((\omega + i\eta)C - D \right)^{-1} \hat{\Phi}^T$$

$$= \hat{\Phi} \left[I + \left((\omega + i\eta)C - \Omega \right)^{-1} (\Omega - D) \right] \left((\omega + i\eta)C - D \right)^{-1} \hat{\Phi}^T$$

$$= \hat{\Phi} \left[I + \left((\omega + i\eta)C - \Omega \right)^{-1} \left(\Omega - (\omega + i\eta)C + (\omega + i\eta)C - D \right) \right]$$

$$\left((\omega + i\eta)C - D \right)^{-1} \hat{\Phi}^T$$

$$= \hat{\Phi} \left((\omega + i\eta)C - \Omega \right)^{-1} \hat{\Phi}^T.$$
(30)

C. Eigendecomposition of the Casida Matrix

It is known (see, e.g., ref 47) that when both $M \equiv A + B$ and $K \equiv A - B$ are positive definite, the Casida matrix, H, defined in eq 11 admits an eigendecomposition of the form

$$\begin{bmatrix} A & B \\ -B & -A \end{bmatrix} = \begin{bmatrix} U & V \\ V & U \end{bmatrix} \begin{bmatrix} \Lambda & \\ & -\Lambda \end{bmatrix} \begin{bmatrix} U & V \\ V & U \end{bmatrix}^{-1} = \begin{bmatrix} U & V \\ V & U \end{bmatrix} \begin{bmatrix} \Lambda & \\ & -\Lambda \end{bmatrix} \begin{bmatrix} U & -V \\ -V & U \end{bmatrix}^T$$

where U, V are real $n_o n_v \times n_o n_v$ matrices satisfying $U^T U - V^T V = I$, $U^T V - V^T U = 0$, and $\Lambda = \mathrm{diag} \; \{\lambda_1, ..., \lambda_{n_o n_v}\}$. Let $U = [u_1, ..., u_{n_o n_o}]$, $V = [v_1, ..., v_{n_o n_o}]$. Then the right and left eigenvectors of H associated with λ_i are $[u_i^T, v_i^T]^T$ and $[u_i^T, -v_i^T]^T$, respectively. In addition, we have

$$\begin{split} \langle x|\chi(\omega)|x\rangle &= \hat{x}^T \big[(\omega + \mathrm{i}\eta)I - H \big]^{-1} C \hat{x}^T \\ &= \big[\hat{x}_1^T, \hat{x}_1^T \big] \left((\omega + \mathrm{i}\eta)I - \begin{bmatrix} A & B \\ -B & -A \end{bmatrix} \right)^{-1} \begin{bmatrix} \hat{x}_1 \\ -\hat{x}_1 \end{bmatrix} \\ &= \big[\hat{x}_1^T, \hat{x}_1^T \big] \begin{bmatrix} U & V \\ V & U \end{bmatrix} \left((\omega + \mathrm{i}\eta)I - \begin{bmatrix} \Lambda \\ -\Lambda \end{bmatrix} \right)^{-1} \begin{bmatrix} U & -V \\ -V & U \end{bmatrix}^T \begin{bmatrix} \hat{x}_1 \\ -\hat{x}_1 \end{bmatrix} \\ &= \big[\hat{x}_1^T (U + V), \hat{x}_1^T (U + V) \big] \left((\omega + \mathrm{i}\eta)I - \begin{bmatrix} \Lambda \\ -\Lambda \end{bmatrix} \right)^{-1} \begin{bmatrix} (U + V)^T \hat{x}_1 \\ -(U + V)^T \hat{x}_1 \end{bmatrix} \\ &= \sum_{i=1}^{n_0 n_0} \left(\frac{\left[\hat{x}_1^T (u_i + v_i) \right]^2}{\omega - \lambda_i + \mathrm{i}\eta} - \frac{\left[\hat{x}_1^T (u_i + v_i) \right]^2}{\omega + \lambda_i + \mathrm{i}\eta} \right). \end{split}$$

$$(31)$$

In the limit of $\eta \to 0^+$, the imaginary part of eq 31 becomes

$$\begin{split} & \lim_{\eta \to 0^{+}} \operatorname{Im} \langle x | \chi(\omega) | x \rangle \\ & = -\pi \sum_{i=1}^{n_{o}n_{v}} \left(\left[\hat{x}_{1}^{T} (u_{i} + v_{i}) \right]^{2} \delta(\omega - \lambda_{i}) - \left[\hat{x}_{1}^{T} (u_{i} + v_{i}) \right]^{2} \delta(\omega + \lambda_{i}) \right) \\ & = -2\pi \operatorname{sign}(\omega) \sum_{i=1}^{n_{o}n_{v}} \lambda_{i} \left[\hat{x}_{1}^{T} (u_{i} + v_{i}) \right]^{2} \delta(\omega^{2} - \lambda_{i}^{2}) \end{split}$$

Here we make use of the identity

$$\delta(\omega \mp \lambda_i) = 2\lambda_i H(\pm \omega) \delta(\omega^2 - \lambda_i^2)$$

where H(x) = [1 + sign(x)] / 2 is the Heaviside step function. This identity can be proved by showing

$$\xi(\lambda_i) = \int_0^{+\infty} 2\lambda_i \delta(\omega^2 - \lambda_i^2) \xi(\omega) d\omega$$
$$= \int_0^{+\infty} 2\lambda_i H(\omega) \delta(\omega^2 - \lambda_i^2) \xi(\omega) d\omega$$

$$\xi(-\lambda_i) = \int_{-\infty}^{0} 2\lambda_i \delta(\omega^2 - \lambda_i^2) \xi(\omega) d\omega$$
$$= \int_{-\infty}^{+\infty} 2\lambda_i H(-\omega) \delta(\omega^2 - \lambda_i^2) \xi(\omega) d\omega$$

for any continuous function $\xi(\omega)$, through a change of variable $\varpi = \omega^2$, $\omega = \pm \sqrt{\varpi}$, and $d\omega = \pm \frac{d\varpi}{2\sqrt{\varpi}}$.

It can be verified that the normalization condition $U^TU-V^TV=I$ implies that $(U+V)^T(U-V)=I$ and $(U+V)^TM(U+V)=\Lambda$. Consequently, we have

$$M = (U - V)\Lambda(U - V)^T$$
, $K = (U + V)\Lambda(U + V)^T$

The eigendecompositions of MK and KM are thus given by

$$MK = (U - V)\Lambda^{2}(U - V)^{-1} = (U - V)\Lambda^{2}(U + V)^{T}$$

$$KM = (U + V)\Lambda^{2}(U + V)^{-1} = (U + V)\Lambda^{2}(U - V)^{T}$$

Therefore, the vectors u_i+v_i ($i=1,2,...,n_on_v$) in (eq 31) are the right eigenvector of KM, as well as the left eigenvector of MK, both associated with the eigenvalues λ_i^2 . These results lead to

$$\begin{split} \alpha_{x,x}(\omega) &= 2 \mathrm{sign}(\omega) \sum_{i=1}^{n_0 n_v} \lambda_i [\hat{x}_1^T (u_i + v_i)]^2 \delta(\omega^2 - \lambda_i^2) \\ &= 2 \mathrm{sign}(\omega) \hat{x}_1^T (U + V) \Lambda \delta(\omega^2 I - \Lambda^2) (U + V)^T \hat{x}_1 \\ &= 2 \mathrm{sign}(\omega) \hat{x}_1^T (U + V) \Lambda (U + V)^T (U - V) \delta(\omega^2 I - \Lambda^2) (U + V)^T \hat{x}_1 \\ &= 2 \mathrm{sign}(\omega) \hat{x}_1^T K \delta(\omega^2 I - MK) \hat{x}_1 \end{split}$$

Thus, we have proved eq 14, which is an expression for $\alpha_{x,x}(\omega)$ that involves matrices of dimension $n_o n_v \times n_o n_v$ (instead of $2n_o n_v \times 2n_o n_v$ in eq 8).

ASSOCIATED CONTENT

S Supporting Information

The Supporting Information is available free of charge on the ACS Publications website at DOI: 10.1021/acs.jctc.5b00887.

Geometries and energies of all testing systems (PDF)

AUTHOR INFORMATION

Corresponding Authors

*E-mail: jbrabec@lbl.gov. *E-mail: linlin@lbl.gov. *E-mail: cyang@lbl.gov.

Notes

The authors declare no competing financial interest.

ACKNOWLEDGMENTS

Support for this work was provided through Scientific Discovery through Advanced Computing (SciDAC) program funded by U.S. Department of Energy, Office of Science, Advanced Scientific Computing Research, and Basic Energy Sciences at the Lawrence Berkeley National Laboratory under Contract No. DE-AC02-05CH1123 and at the Pacific Northwest National Laboratory (PNNL) under Award number KC030102062653. A portion of the research was performed using EMSL, a DOE Office of Science User Facility sponsored by the Office of Biological and Environmental Research and located at the PNNL. PNNL is operated by Battelle Memorial Institute for the United States Department of Energy under DOE contract number DE-AC05-76RL1830. The research also benefited from resources provided by the National Energy Research Scientific Computing Center (NERSC), a DOE Office of Science User Facility supported by the Office of Science of the U.S. Department of Energy under Contract No. DE-AC02-05CH11231.

REFERENCES

- (1) Runge, E.; Gross, E. K. U. Phys. Rev. Lett. 1984, 52, 997-1000.
- (2) Onida, G.; Reining, L.; Rubio, A. Rev. Mod. Phys. 2002, 74, 601–659.
- (3) Casida, M. E. In Recent Advances in Density Functional Methods; Chong, D. E., Ed.; World Scientific: Singapore, 1995; pp 155–192.
- (4) Casida, M. E. In Recent Developments and Application of Modern Density Functional Theory; Seminario, J. M., Ed.; Elsevier: Amsterdam, 1996; pp 391–439.
- (5) Tretiak, S.; Isborn, C. M.; Niklasson, A. M.; Challacombe, M. J. Chem. Phys. **2009**, 130, 054111.
- (6) Joergensen, P. Second Quantization-Based Methods in Quantum Chemistry; Elsevier Science: Amsterdam, 2012.
- (7) Stratmann, R. E.; Scuseria, G. E.; Frisch, M. J. J. Chem. Phys. 1998, 109, 8218–8224.
- (8) Liang, W.; Fischer, S. A.; Frisch, M. J.; Li, X. J. Chem. Theory Comput. 2011, 7, 3540–3547.
- (9) Lopata, K.; Van Kuiken, B. E.; Khalil, M.; Govind, N. J. Chem. Theory Comput. 2012, 8, 3284–3292.
- (10) Kauczor, J.; Jørgensen, P.; Norman, P. J. Chem. Theory Comput. **2011**, 7, 1610–1630.
- (11) Ullrich, C. A. Time-dependent Density Functional Theory; Oxford University: Oxford, U.K., 2012.
- (12) Olsen, J.; Jensen, H. J. A.; Jørgensen, P. J. Comput. Phys. 1988, 74, 265–282.
- (13) Vasiliev, I.; Öğüt, S.; Chelikowsky, J. R. Phys. Rev. Lett. **2001**, 86, 1813.
- (14) Wang, Y.; Lopata, K.; Chambers, S. A.; Govind, N.; Sushko, P. V. J. Phys. Chem. C **2013**, 117, 25504–25512.

- (15) Tussupbayev, S.; Govind, N.; Lopata, K.; Cramer, C. J. J. Chem. Theory Comput. **2015**, 11, 1102–1109.
- (16) Kauczor, J.; Norman, P. J. Chem. Theory Comput. 2014, 10, 2449-2455.
- (17) Jensen, L.; Autschbach, J.; Schatz, G. C. J. Chem. Phys. 2005, 122, 224115.
- (18) Devarajan, A.; Gaenko, A.; Autschbach, J. J. Chem. Phys. 2009, 130, 194102.
- (19) Hübener, H.; Giustino, F. J. Chem. Phys. 2014, 141, 044117.
- (20) Ziegler, T.; Krykunov, M.; Cullen, J. J. Chem. Phys. 2012, 136, 124107.
- (21) Grimme, S. J. Chem. Phys. 2013, 138, 244104.
- (22) Bannwarth, C.; Grimme, S. Comput. Theor. Chem. 2014, 1040-1041, 45-53.
- (23) Neuhauser, D.; Baer, R. J. Chem. Phys. 2005, 123, 204105.
- (24) Li, X.; Smith, S. M.; Markevitch, A. N.; Romanov, D. A.; Levis, R. I.; Schlegel, H. B. *Phys. Chem. Chem. Phys.* **2005**, *7*, 233–239.
- (25) Lopata, K.; Govind, N. J. Chem. Theory Comput. 2011, 7, 1344–1355.
- (26) Hirata, S.; Head-Gordon, M. Chem. Phys. Lett. 1999, 314, 291–299.
- (27) Silver, R. N.; Röeder, H.; Voter, A. F.; Kress, J. D. J. Comput. Phys. 1996, 124, 115–130.
- (28) Gordienko, A. B.; Filippov, S. I. Phys. Status Solidi B 2014, 251, 628-632.
- (29) Rocca, D.; Gebauer, R.; Saad, Y.; Baroni, S. J. Chem. Phys. 2008, 128, 154105.
- (30) Valiev, M.; Bylaska, E.; Govind, N.; Kowalski, K.; Straatsma, T.; Van Dam, H. V.; Wang, D.; Nieplocha, J.; Apra, E.; Windus, T.; de Jong, W. Comput. Phys. Commun. 2010, 181, 1477–1489.
- (31) Bai, Z.; Li, R.-C. SIAM J. Matrix Anal. Appl. 2012, 33, 1075-1100.
- (32) Benner, P.; Mehrmann, V.; Xu, H. Numer. Math. 1998, 78, 329–357.
- (33) Bai, Z.; Li, R.-C. SIAM J. Matrix Anal. Appl. 2013, 34, 392-416.
- (34) Challacombe, M. Computation 2014, 2, 1-11.
- (35) Paige, C. C. Computation of eigenvalues and eigenvectors of very large sparse matrices. Ph.D. thesis, University of London, London, England, 1971.
- (36) Moro, G.; Freed, J. H. J. Chem. Phys. 1981, 75, 3157.
- (37) Haydock, R.; Heine, V.; Kelly, M. J. J. Phys. C: Solid State Phys. 1972, 5, 2845.
- (38) Lin, L.; Saad, Y.; Yang, C. to appear in SIAM Rev. 2015, arXiv:1308.5467.
- (39) Jackson, D. *The theory of approximation*; American Mathematical Society: New York, 1930.
- (40) Cohen, M.; Kelly, P. S. Can. J. Phys. 1966, 44, 3227-3240.
- (41) Becke, A. D. J. Chem. Phys. 1993, 98, 5648-5652.
- (42) Hehre, W. J.; Ditchfield, R.; Pople, J. A. J. Chem. Phys. 1972, 56, 2257–2261.
- (43) Hariharan, P.; Pople, J. Theor. Chim. Acta. 1973, 28, 213-222.
- (44) Dunning, T. H. J. Chem. Phys. 1989, 90, 1007-1023.
- (45) See Supporting Information for geometries.
- (46) Shao, M.; Jornada, F. H.; Yang, C.; Deslippe, J.; Louie, S. G. Linear Algebra Appl. **2016**, 488, 148–167.
- (47) Ref 46, Theorem 3.